### WHO USES THE TEXAS PMP? % of user searches by license type



# Fiscal Year 2020 **PMP** Data

QUARTER 1




## 9,248,714 Controlled substances

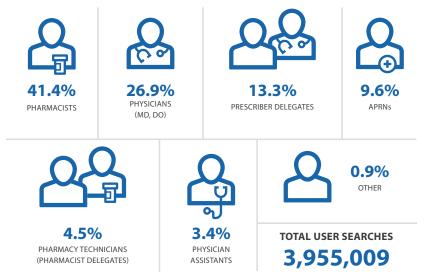
dispensed, as reported to the **Texas Prescription Monitoring** Program (PMP) in FY2020 - Q1

### **TOP 15 CONTROLLED** SUBSTANCES DISPENSED

Controlled Substance	NUMBER OF Rx
Hydrocodone	1,173,589
Tramadol	1,082,313
Codeine	981,903
Alprazolam	730,710
Dextroamphetamine	713,905
Zolpidem	566,256
Clonazepam	452,278
Methylphenidate	428,146
Amphetamine	357,782
Lorazepam	343,769
Testosterone	326,512
Phentermine	316,864
Oxycodone	212,648
Diazepam	172,212
Temazepam	144,112



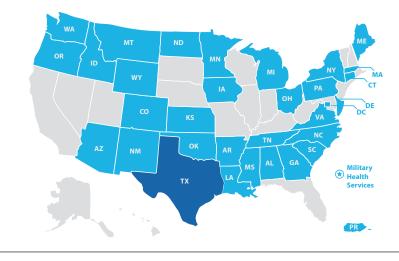




From Q4 of FY2019 to Q1 of FY2020, the number of registrants increased by 6,564.

**PARTNER STATES** 

Texas partners with 33 other states/entities to share data via the PMP Interconnect.





#### WHO IS REGISTERED **TO USE THE PMP?**

% registered by license type As of November 30, 2019. Numbers based on most recent and/or applicable agency data of active licenses.

86.6% 64.7% OF PHARMACISTS OF PHYSICIAN ASSISTANTS

**PATIENT ALERTS** 

The Texas PMP sends monthly alerts to prescribers and pharmacies when a patient is associated with 5 or more prescriptions from 3 or more pharmacies and 5 or more prescribers.





19.3%





txpmp.org

57.0% OF PODIATRISTS OF PHYSICIANS (MD, DO)

60.9%

52.0% OF ADVANCED PRACTICE REGISTERED NURSES

13.5% OF OPTOMETRISTS OF VETERINARIANS

61.6% TOTAL % OF ELIGIBLE USERS REGISTERED