

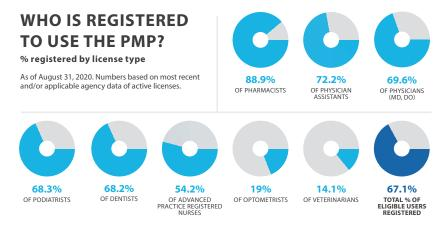
Fiscal Year 2020 PMP Data

36,370,616

dispensed, as reported to the Texas Prescription Monitoring

Controlled substances

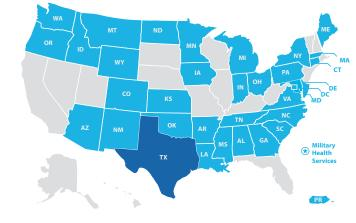
Program (PMP) in FY2020 (Sep 2019 – Aug 2020)



From FY2019 to FY2020, the number of registrants increased by 38,287

## **PARTNER STATES**

Texas partners with 35 other states/entities to share data via the PMP Interconnect.

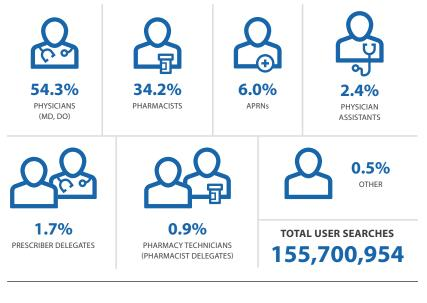


# TOP 15 CONTROLLED SUBSTANCES DISPENSED

Controlled Substance	NUMBER OF Rx
Hydrocodone	4,604,939
Tramadol	4,134,629
Codeine	3,654,509
Alprazolam	2,947,505
Dextroamphetamine	2,888,392
Zolpidem	2,269,096
Clonazepam	1,825,191
Methylphenidate	1,529,369
Lorazepam	1,381,678
Testosterone	1,336,280
Amphetamine	1,323,935
Phentermine	1,272,902
Oxycodone	852,145
Temazepam	714,119
Diazepam	651,248

#### Maryland and Indiana were added in FY2020

### WHO USES THE TEXAS PMP? % of user searches by license type



# INTEGRATED ACCESS

Integration allows providers immediate access to the PMP through their EHR.

128,197,375 SEARCHES FROM AN INTEGRATED EHR H 18% FROM PMP AWARXE WEB INTERFACE

> 82% FROM AN INTEGRATED EHR



txpmp.org